

Generate Fame Records

- Introduction
 - Introduction
- Process Execution
 - Process Execution
 - Fame Check Points

Introduction

Introduction

Introduction


This Generate Fame Records Process is used to generate the Fame Records.


Process Execution

Process Execution

Home Generate Fame Records x

Do you want to start the Process?

Date From 

Date To 



FAME2 Settings

☐ Fame Generate

☐ Calculate DVA Only

☐ Run as Job

Saved Parameters



OK Cancel

Selection Fields:

1. Fame2 Settings : This is used to select the fame 2 settings from the master
2. Date From : It is used to select the From Date
3. Date To : It is used to select the To Date
4. Fame Generate : This Check box is used to generate the Fame.
5. Calculate DVA Only : This is used to select the DVA Calculations.

Execution:

1. When we process this report Fame records Will be Generated.

Fame Check Points

Fame points :

- 1) Mass update matching the Invoice line and Receipt line for the product where asi = 0
- 2) for each dva record, where price is not fetched from above.. it goes through detail checking
- 3) in detail checking if asi > 0, fetch receipt line for the same asi or fetch any invoice where asi = 0 for the same product
- 4) for asi = 0 and price not found from invoice, check pricelist price else fetch from cost.
- 5) if product is sub assembly.. then fetch cost from corresponding MO and its bOM using the detail methodology
ignoring the asi..